



March 2020

### What Are Districtwide Projects?

- Unlike traditional projects where the scope of work is at one location, Districtwide Projects are set up to reflect the same type of work being performed across numerous sites throughout the District.
- Examples of Districtwide projects include: Fold-up Table and Bench Program, Energy Efficient Lighting Upgrades, Food Services Walk-in Freezer.
- The Districtwide project is set up with a general requesting cost center (e.g., 1063801) and the Internal Orders (IO) are set up with the specific school location where the work is performed (e.g., 1201401).
- Internal Orders do NOT settle to the Districtwide WBS element.

### **Traditional Projects vs Districtwide Projects**

#### **Traditional Projects**

- Work performed for one location
- Internal Order Requesting CC is the same as the WBS Element Requesting CC
- Internal Order costs settle to WBS Elements
- Internal Order Investment Profile is blank
- Internal Order Settlement rule contains the WBS Element

#### **Districtwide Projects**

- Similar work performed at numerous locations across the District
- Internal Order Requesting CC is for the specific location where work is performed and will differ from the WBS Requesting CC
- If Districtwide Project is Capital...
  - o IO Investment Profile is populated
  - IO Costs settle to AuC (Not WBS)
  - o IO settles to Final Asset

## **Example of Districtwide Projects**

	I	I			1_
Proj. def.	Name	Districtwi	Req. CC	Desc. of req. CC	Status
F-305106	Fold-Up Table and Bench Program	DW	1064001	Fac Maint & Oper-CO	CLSD LKD // CLSD
F-305127	Lighting Retrofit Program	DW	1064001	Fac Maint & Oper-CO	CLSD LKD // CLSD
F-305325	PORTABLE REMOVAL INCENTIVE	DW	1063801	Fac-Prog/Proj Cntrls	CLSD LKD // CLSD
F-305334	10 Various EEC - Safety Upgrades & Imprv	DW	1063801	Fac-Prog/Proj Cntrls	CLSD LKD AUC // CLSD
F-307585	Energy Efficient Lighting Upgrades 2015	DW	1064001	Fac Maint & Oper-CO	REL // REL
F-307889	Drinking Water Quality Program	DW	1064001	Fac Maint & Oper-CO	REL // REL
F-307937	Facilities Condition Assessment - Admini	DW	1064001	Fac Maint & Oper-CO	REL // REL
F-308187	Food Services Kitchen Replacement Progra	DW	1064001	Fac Maint & Oper-CO	REL // REL
F-308189	Food Services Walk-In Freezer Modernizat	DW	1064001	Fac Maint & Oper-CO	REL // REL
F-308456	Playground Matting and Equipment Replace	DW	1064001	Fac Maint & Oper-CO	REL // REL
F-309265	Wall-Mounted Changing Tables Program	DW	1064001	Fac Maint & Oper-CO	REL // REL
F-309458	Automated Fire Alarm Dialer System	DW	1064001	Fac Maint & Oper-CO	REL // REL
F-310825	Drinking Water Quality Program (Phase 3)	DW	1064001	Fac Maint & Oper-CO	REL // REL



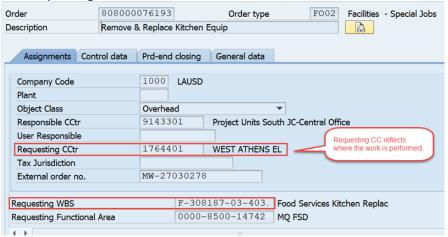
March 2020

### **Master Data for Districtwide Projects**

- Facilities Program Controls determines if a project is Districtwide and notifies ITD-BASE to update the WBS elements in SAP.
- ITD-BASE flags the WBS elements with "DW" on the User Defined Field labeled "Districtwide" (PRPS-USR02).
- WBS Element Level 4's are locked so only approved expenditures are posted against the WBS Element when deemed appropriate.
- For Districtwide Projects that are to be 100% distributed to schools the Funds Center on the WBS should be set up with 1064037 as a reminder that at some point during the Current Fiscal Year, the expenditures need to be distributed to School Cost Centers.
- If you have questions about whether or not a project should be coded as Districtwide (DW), contact the Facilities Program Controls Manager.

#### **Internal Orders for Districtwide Projects**

• To track work performed at the individual sites, separate Internal Orders are set up for each of site. The Internal Order's requesting cost center is the actual school/office cost center.



• For <u>Capital</u> Districtwide projects, Internal Orders are created with an investment profile and settle directly to the AuC instead of the requesting WBS Elements.



For Expense Districtwide Projects, Internal Orders do not settle expenditures. Costs remain on the IO.

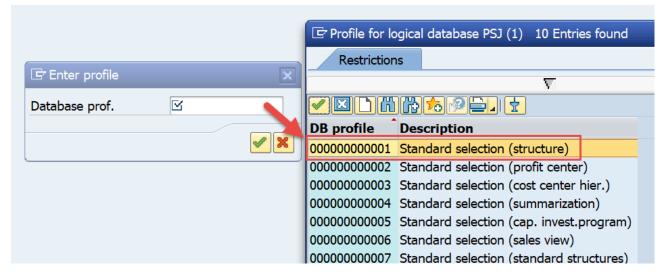




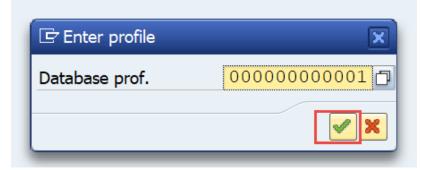
March 2020

### **Displaying Districtwide Projects**

- 1. Execute t-code CN43N or use this portal path: Reports → Project Systems → List WBS Elements.
- 2. If the system prompts you for the Database Profile, enter or select "00000000001" for the Standard selection (structure) as shown below:



• Click the green check mark do continue.

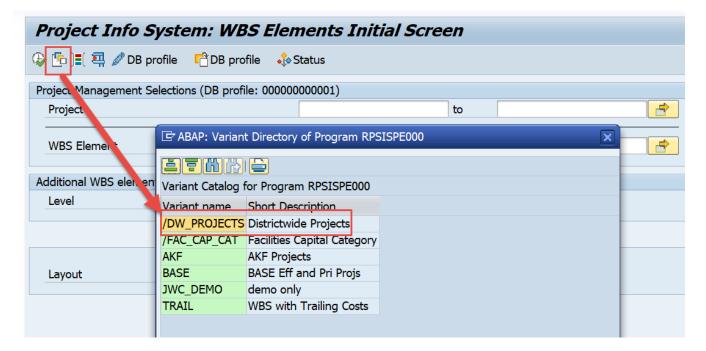




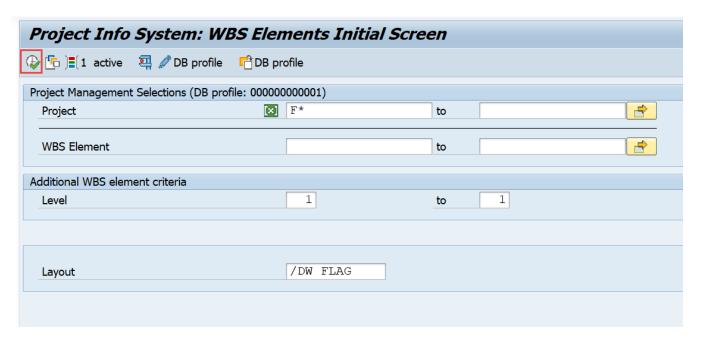


March 2020

3. Click on the variant icon and select /DW\_PROJECTS



4. Click on Execute

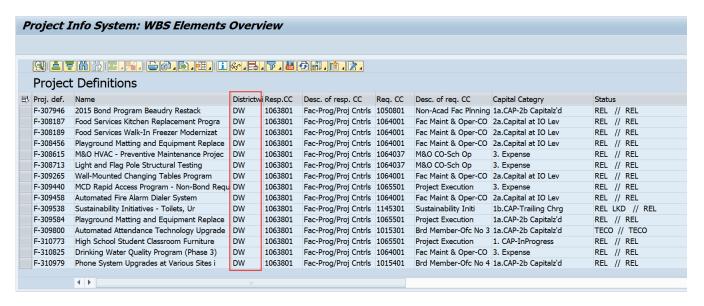






March 2020

5. Sample Results



#### **Comments**

a. If you are looking at an individual project using CJ20N or CJ03, double click on the WBS element to display the details.

